Slammers FC HB B96

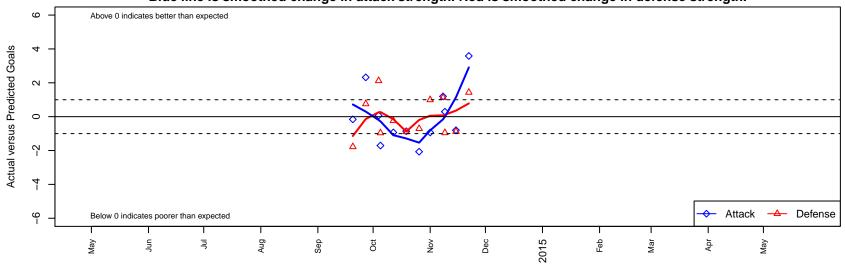
, CAS B96 total strength=1784 attack=39.48 defense=23.25 fall league = SCDL FI1 U19 notes= Juarez 2014 alt names used:

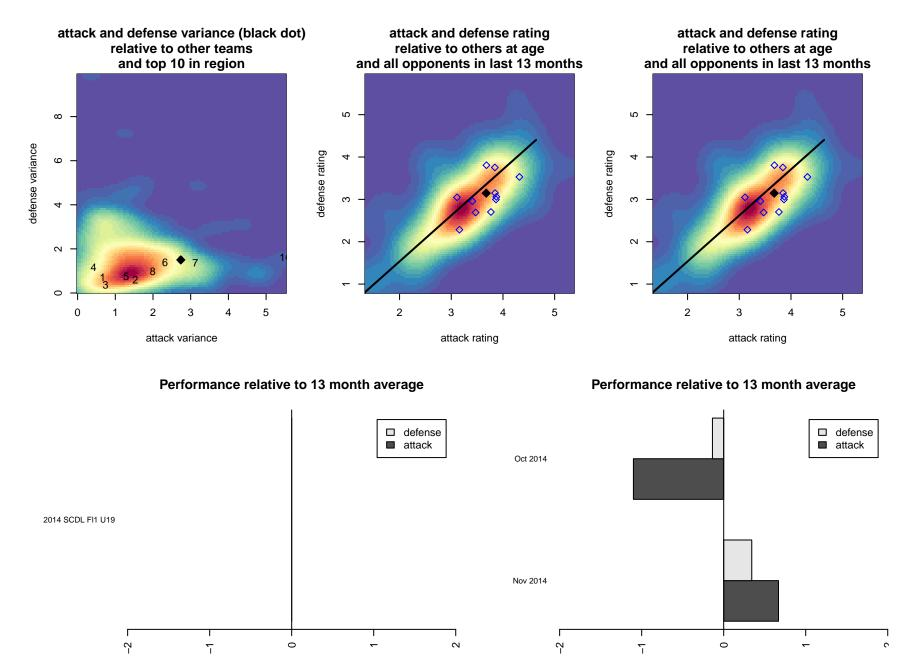
Venues played:
2014 SCDL FI1 U19

Slammers FC HB B96

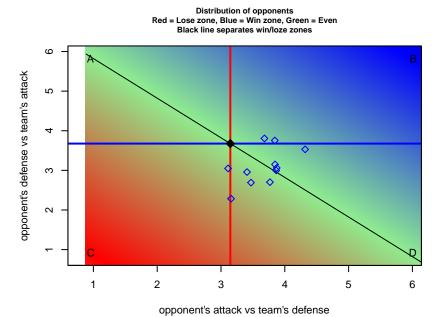
Dots are actual minus expected GF (blue circles) and GA (red triangles).

Blue line is smoothed change in attack strength. Red is smoothed change in defense strength.





average number of goals per game relative to expected average number of goals per game relative to expected



olot. A=Neither has attack advantage, B=Opponent has both attack and defense advantage, C=Opponent has both attack and defense disadvantage, D=Both have

date	home		away		venue	pred.home	pred.away
2014–11–22	Real So Cal White B96	0	Slammers FC HB B96	6	2014 SCDL FI1 U19	1.43	2.41
2014–11–15	Slammers FC HB B96	1	Beach FC B96	3	2014 SCDL FI1 U19	1.80	2.12
2014-11-09	Slammers FC HB B96	2	RSF Attack Academy B96	3	2014 SCDL FI1 U19	1.71	2.05
2014-11-08	Beach FC B96	1	Slammers FC HB B96	3	2014 SCDL FI1 U19	2.12	1.80
2014-11-01	CZ Elite Zein B96	1	Slammers FC HB B96	1	2014 SCDL FI1 U19	1.99	1.93
2014-10-26	Slammers FC HB B96	0	FC Los Angeles Black B96	2	2014 SCDL FI1 U19	2.07	1.29
2014-10-19	Slammers FC HB B96	1	Legends FC B96	2	2014 SCDL FI1 U19	1.86	1.10
2014-10-12	San Diego SC Academy Navy B96	2	Slammers FC HB B96	0	2014 SCDL FI1 U19	1.76	0.93
2014-10-05	Slammers FC HB B96	2	Pateadores Academy B95	2	2014 SCDL FI1 U19	3.71	1.04
2014-10-04	Slammers FC HB B96	1	Strikers FC North McManus B95	0	2014 SCDL FI1 U19	0.93	2.12
2014-09-27	TVSA Hawks Academy B96	1	Slammers FC HB B96	5	2014 SCDL FI1 U19	1.75	2.68
2014-09-20	Slammers FC HB B96	1	West Coast FC B96	5	2014 SCDL FI1 U19	1.16	3.22